



49B311 L3 SERIES LIGHT BAR, 20", COMBO BEAM, DUAL ROW, CURVED

WHAT'S INCLUDED:

- 1 x LED Light Bar
- 2 X Side and Bottom Mounting Brackets
- Mounting Brackets

FEATURES & SPECIFICATIONS:

■ Light Output: 6,200 Lumens

■ LEDs: OSRAM

Power: 120W @ 13.6V DCCurrent: 8.8A @ 13.6V DC

Voltage: 9 - 36V DC

■ Dimension (H,W,D): 7.1 x 55.8 x 5.0 cm

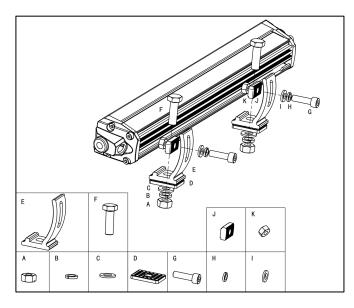
IP Rating: IP 67

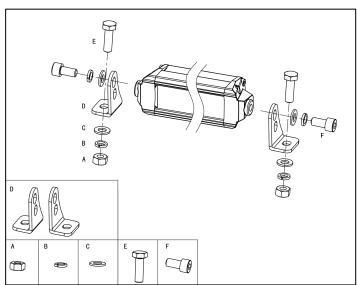
■ Beam Pattern: Spot/Flood Combo

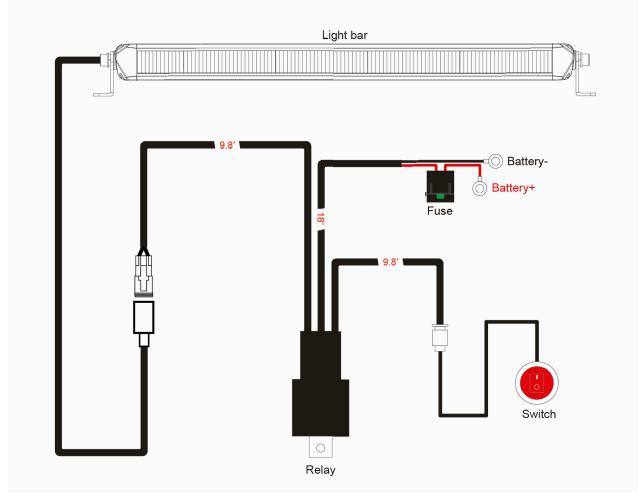




MOUNTING INSTALL INSTRUCTION







Wiring Harness 840001 Sold Separately

- 1. Determine suitable mounting locations to install the LED light bar, wiring harness and switch. Once all mounting locations are confirmed, connect the wires as shown above. Proper insulation at connections is required.
- 2. Connect positive and negative wire properly. Press the switch button to test if the light bar is functioning properly.
- 3. Adjust the light to the desired angle and then secure by tightening all mounting screws.